

Guerilla Art

What is it?

Guerilla Art can be spontaneous or planned. The purpose is to bring art to its inspirational environment, to confront it and communicate with it. Guerilla Art provides an opportunity for a massive and diverse audience which might never be found in a museum. I drawback of the traditional Art exhibit is the sterile and pristine space does not mirror the habitat which inspired the creation. Guerilla Art brings the exhibition into real space and real Time.

What are some examples?

Guerilla Art can be something as juvenile and in offensive as a child's chalk sketch on cement. It could be a crude drawing in a bathroom-stall. It could be something more confrontational, such as singing so all can hear on a subway. Guerilla art can be technically illegal; tagging, graffiti...etc. It can be a non-corporate form of advertising by mass-producing stickers and placing them

in public places where they will be seen . Guerilla Art can be benevotent and confrontational, for example-indiscriminately giving hugs to strangers or speaking words of endearment. The possibilities are countless, all that's required is imagination and BALLS.



Serial Writing (using the classifieds)

Use the personal or classified advertising sections of your local periodicals to spread your message.

You could send in excerpts from your novel, your latest poems, political statements, calls to action, or even just a list of your favorite artists;

Your message would be seen by a wide variety of readers that may not have otherwise known about your work.





Drop Lifting_


Slip your art into places it can be camouflaged to an unkeen eye. Make a sadistic greeting card and mix it with Mother's Day Hallmark cards!

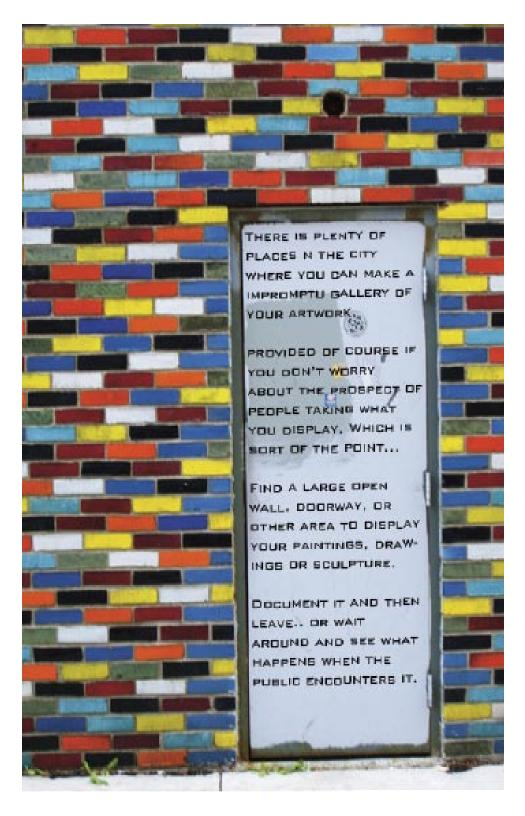


an umbrella with the material ripped off stick shapes (like the birds used in example) on ends shove down grate and open you can cut off top and paint it orange for safety



Mailbox: Perfect Location for Guerilla works









El Train Socials/beautification Pool Party · You need a few people · At least 10 buckets of water

*Inflatable Kiddie Pool

· Perhaps an inflatable Palm Tree

· Get to El Train Platform · Inflake everything and dump water into

· Jump In.

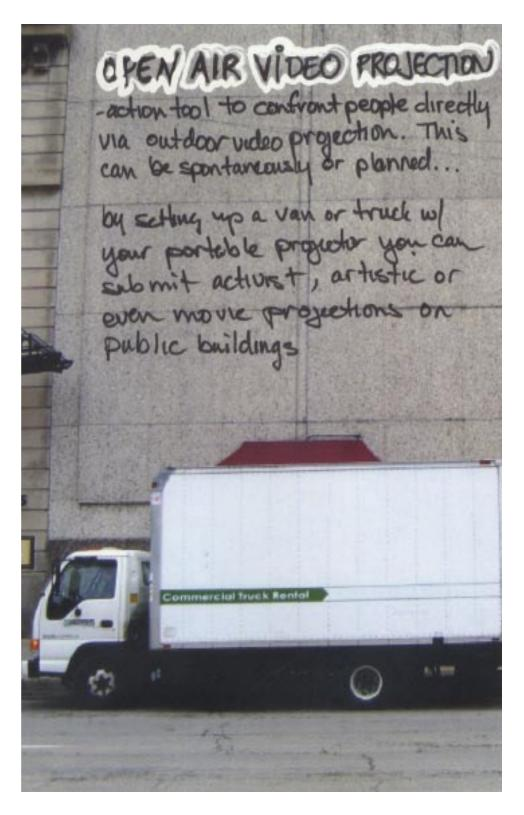
Dance Party

- · Get more than a few people together and meet on the Phtform.
- · Hake sure to bring Music.

· If you can break into the P.A, DO IT otherwise, turn up the jams and DANCE

Art Work

- · Replace ADS with your artwork.
- · Hang your art on top of advertisements
- · Make art on advertisements. · Use the advertisements as part of your art.



projections can stand on their own or in relation to other activities or compages and can even be done in conjection to a live of mixing music to be projed Silm simul taneously WHAT YOU NEED - videos - video player such as DUD or DUC player - video projector -a large blank wall - sound amphifier fast truck!

SMALL SCULPTURE INSERTION

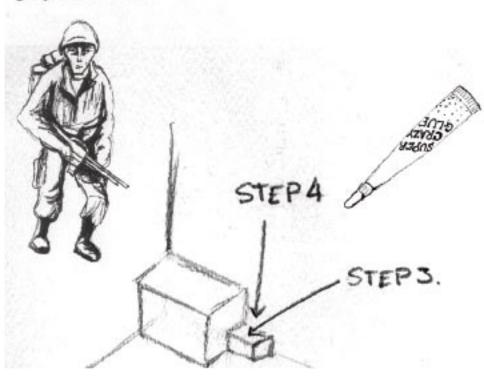
STEP 1: Find a discreet nook.

STEP 2: Keep object of your choice handy.

STEP 3: Crazy-glue surface.

STEP4: Press base of object down on glue. Hold 30 seconds.

STEPS: Admire.



Produced November 10-11, 2006 by Temporary Services and the following students at Columbia College Chicago: Gary Amerine, PJ Borowiec, Claire Bruhn, Mary Carroll, Leanne Eicher, Allyson Gaston, Wesley Hall, Young-Sun Kim, Teresa Melzer, Mark Moleski, Melissa Peifer, William Owens, Cheryl Sellers, Darian Tyler, and Lukasz Wyszkowski.

Thanks to: Debra Parr and Amanda Alzamora Printed by the Columbia College Copy Center

Temporary Services, P.O. Box 121012, Chicago, IL 60612 USA www.temporaryservices.org